

Heritage Imaging at UCL

Alejandro Giacometti, Adam Gibson, Mona Hess, John Hindmarch, Lindsay MacDonald, Kazim Pal, Stuart Robson, Melissa Terras, **Tim Weyrich**

University College London

Annual Conference of Association for Historical and Fine Art Photography 2014 London, 27 November 2014

Heritage Imaging at UCL

UCI


Alejandro Giacometti^{1,2}, Adam Gibson¹, Mona Hess³, John Hindmarch³, Lindsay Macdonald³, Kazim Pal⁴, Stuart Robson³, Melissa Terras^{5,6}, Tim Weyrich^{4,6}
— and many more...

- ¹ UCL, Dept of Medical Physics and Bioengineering
- ² King's College London
- ³ UCL Dept of Civil, Environm. & Geomatic Engineering
- ⁴ UCL Dept of Computer Science
- ⁵ UCL Dept of Information Sciences
- ⁶ UCL Centre for Digital Humanities

Cultural Heritage Acquisition



- Digital acquisition is now prominent in CH applications
 - Monitoring / Documentation
 - Visualisation / Analysis
 - Digital Surrogate
 - Archival




Levoy et al.

- We investigate principles and system designs with respect to
 - Quality, Usability, Scalability, Cost effectiveness, etc.

Stability Monitoring



- Ivory panel suspected of movement after transport
- ▶ 3D laser scanning revealed: 300–400 µm change induced by humidity variations



Hess, M., Korenberg, C., Robson, S., Entwistle, C., Ward, C., with British Museum

Non-Invasive Analysis

UCL

Mould of unidentified bust at Science Museum



Non-Invasive Analysis



- Mould of unidentified bust at Science Museum
- Reconstruction and "inversion" from laser scans



Mona Hess, Ben Russel, Stuart Robson

Non-Invasive Analysis



- Mould of unidentified bust at Science Museum
- Reconstruction and "inversion" from laser scans




James Watt

Mona Hess, Ben Russel, Stuart Robson

Visualising Spaces





Visualising Spaces







A Prugnon, J Hindmarch, Matthew Shaw, William Trossell, Anita Soni, Prof Stuart Robson http://www.sciencemuseum.org.uk/about_us/history/shipping.aspx



▶ To what extent may a 3D scan replace the original?





Tonya Nelson, Stuart Robson, Margaret Serpico, Mona Hess, Ivor Pridden, Giancarlo Amati and Arius Technology Inc.



- To what extent may a 3D scan replace the original?
- With Petrie Museum and Arius Technology Inc.:
 - Development of workflow
 - Development of presentation software
 - Evaluation of scanning technologies
 - Evaluation of audience engagement
- ▶ 130+ objects scanned, 70+ virtual surrogate 3D models
- Exhibitions and iOS apps

Tonya Nelson, Stuart Robson, Margaret Serpico, Mona Hess, Ivor Pridden, Giancarlo Amati and Arius Technology Inc.





≜UCL















		Surface geometry	Automation	
		recording, detail	for	Cost (GBP), Hardware +
	Colour	[mm]	processing?	Software
3d colour laser		YES/ 0.1 mm (high		
scanning	YES	resolution geometry)	NO	GBP 250,000 and up
Photogrammetry	YES	YES/ 0.1mm (high		
(professional software)	(high resolution texture)	resolution geometry)	NO	GBP 2,000 + SLR camera
			Some	
PTM/ RTI (2.5D)	YES/ 0.003 mm	NO	models	estimate GBP 3000
Handheld 3D laser				
scanning	NO	YES/ 0.25 mm	NO	GBP 10,000 and up
3D laser scanning (e.g.	YES			
Nextengine)	(low resolution texture)	YES/ 0.4 mm	NO	GBP 5,000 and up
Photogrammetry /				SLR camera + freeware
Structure from Motion	YES	YES / 1 mm	YES	or GBP 100 and up
Low cost 3D scanning				Sensor + software +
(based on IR game	NO/ YES (specific software			Laptop: GBP 1000 and
sensors e.g. Kinect)	only, but low resolution)	YES/ 1-3 mm	NO	up

Mona Hess, Margaret Serpico

Training

Complex Materials



- An inlaid metal bag at the Courtauld Gallery:
 14th century Islamic craftwork from Northern Iraq
- UCL created a 3D model from laser scans and photogrammetric image reconstruction



• Rich appearance of materials, however, only visible in lighting-dependent data

Light-Dependent Imaging



Common imaging approach: PTM / RTI dome



Hindmarch, J., MacDonald, L., Terras, M., Robson, S., & Gerstein, A. with the Courtauld Gallery

Light-Dependent Imaging



- Common imaging approach: PTM / RTI dome
- Records images of varying incidence



Light-Dependent Imaging



- Common imaging approach: PTM / RTI dome
- Records images of varying incidence
- Standard RTI viewers skilfully superimpose images
- Improved reconstruction by "fitting" physical reflectance properties









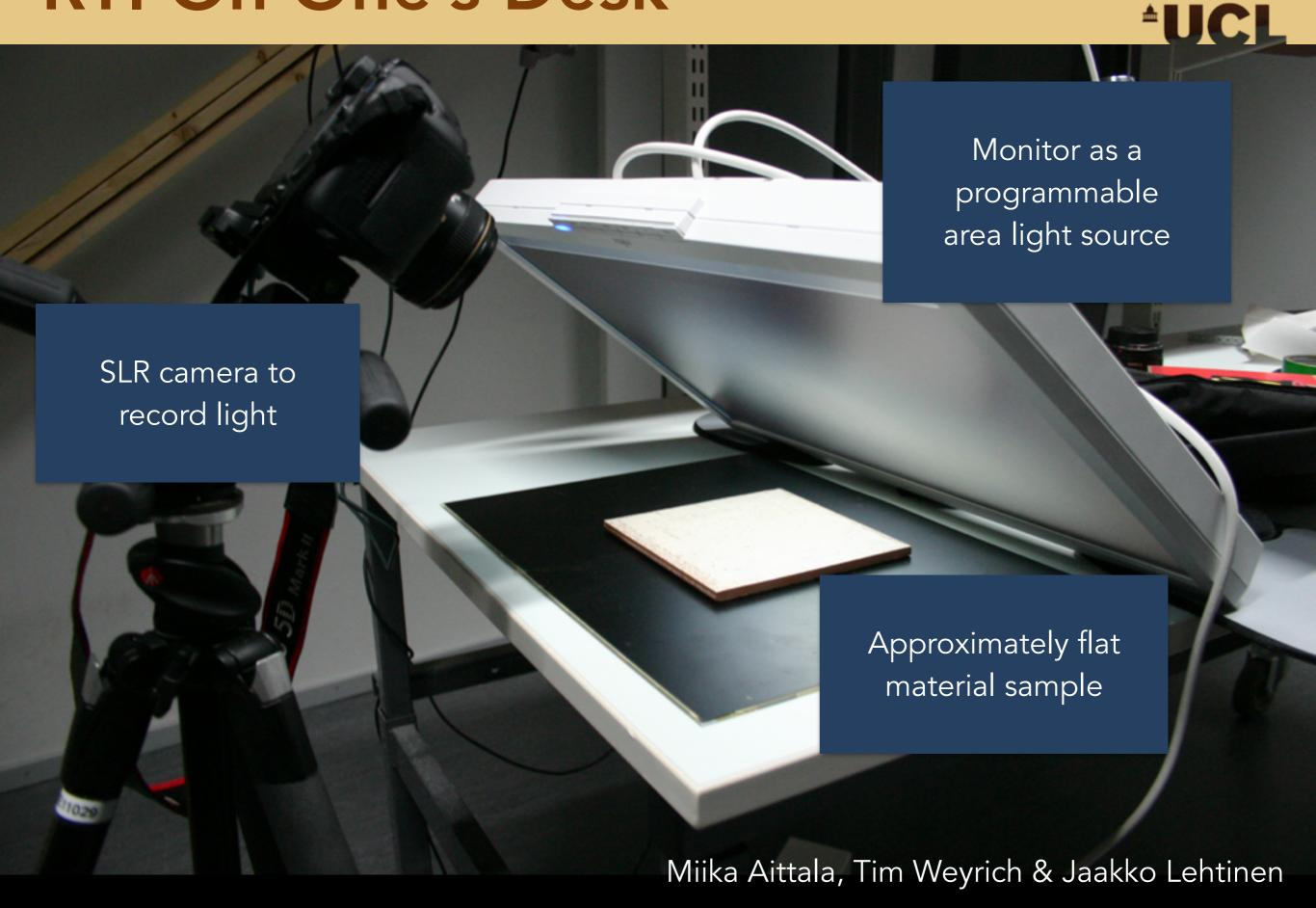
Hindmarch, J., MacDonald, L., Terras, M., Robson, S., & Gerstein, A. with the Courtauld Gallery

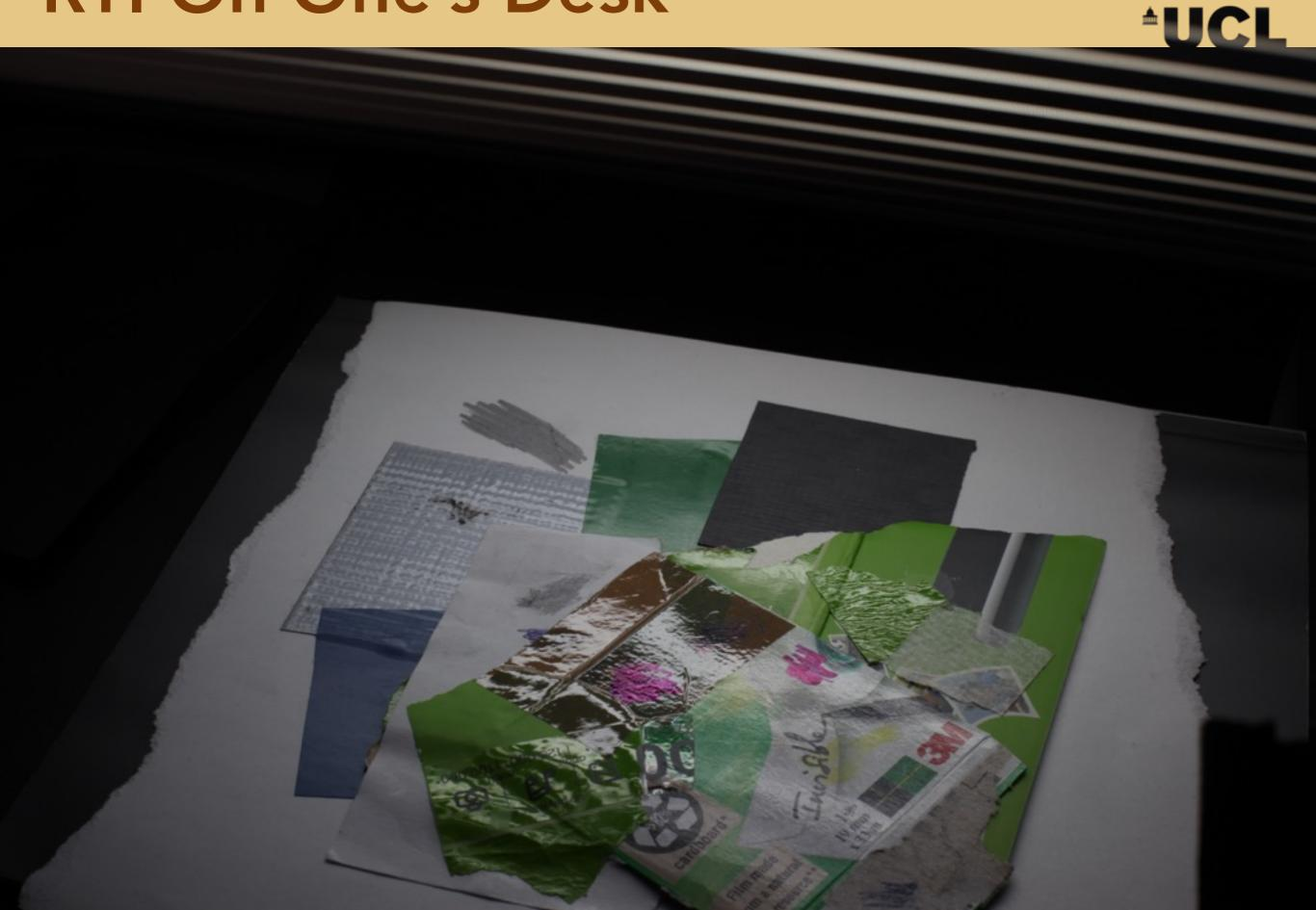
Complex Materials

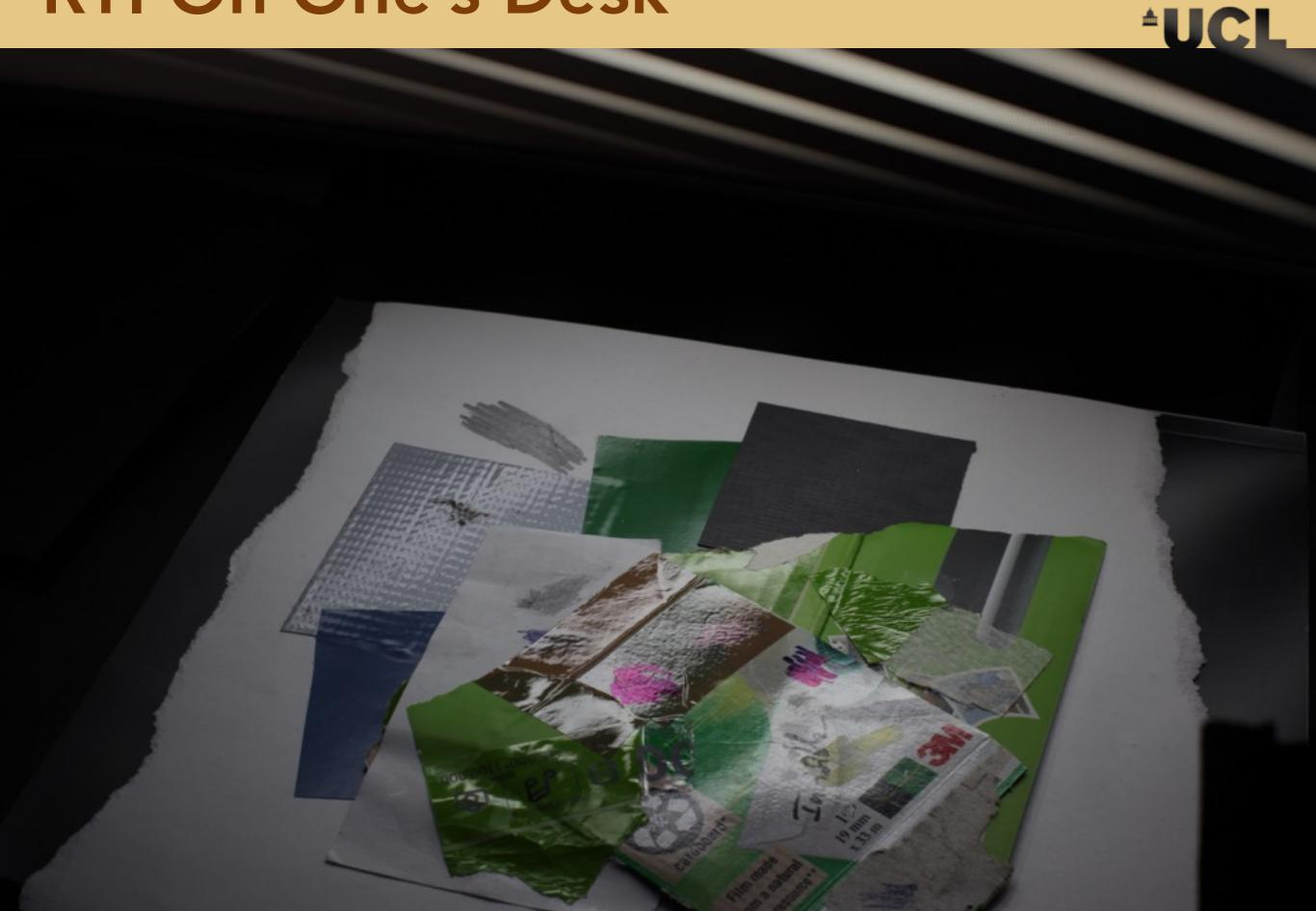


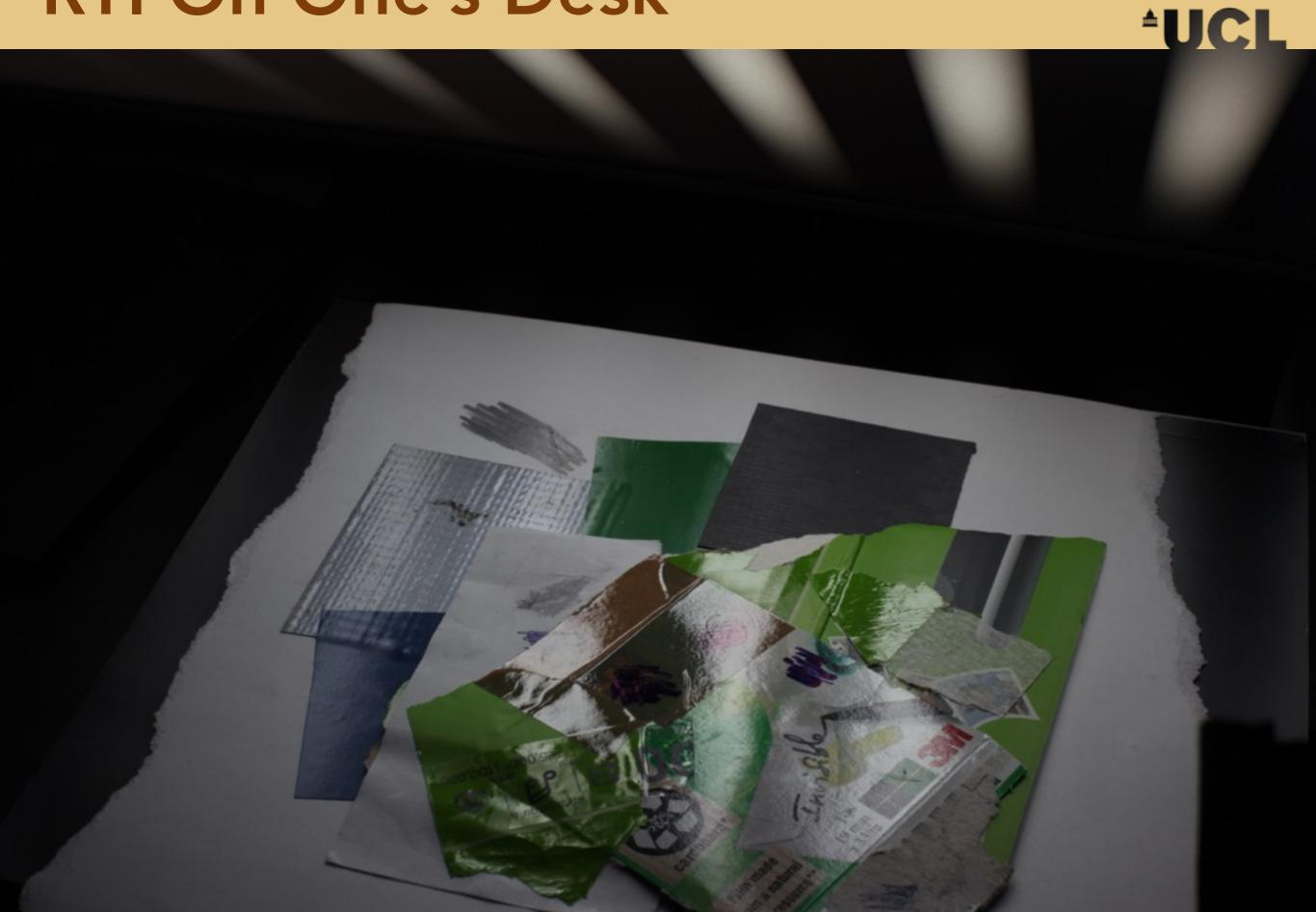
Hindmarch, J., MacDonald, L., Terras, M., Robson, S., & Gerstein, A. with the Courtauld Gallery


























Diffuse Albedo




Surface Normals



Specular Albedo




Glossiness



Kurtosis





Problem-Aware Digitisation




- Digital surrogate can be an elusive goal
 - holistic acquisition is labour-intensive
 - quality requirements unclear
 - uncertainty about future use cases
- Few projects design acquisition around (humanities) research questions and problems

Problem-Aware Digitisation



Let CH questions guide system design and data analysis

- Implications on
 - what data to acquire
 - quality requirements
 - usability
 - scalability



- Informs system design and trade-offs
 - technology, workflow, processing, rendering, ...
- Allows for targeted algorithms and computational analysis

Problem-Aware Digitisation



Example: Theran Wall Paintings of Akrotiri, Greece


- Major archaeological excavation since 1967
 - Well-preserved by ash
 - Our focus:the wall paintings
 - material excellently preserved
 - but shattered in pieces by earthquake



Data Requirements



- Relevant fragment characteristics translate to:
 - accurate overall shape (3D geometry, $\pm \frac{1}{8}$ mm)
 - high-quality colour reconstruction of front (albedo)
 - fine surface detail on flat surfaces (normals)




Benedict Brown, Corey Toler-Franklin, Diego Nehab, Michael Burns, Andreas Vlachopoulos, Christos Doumas, David Dobkin, Szymon Rusinkiewicz, Tim Weyrich

Acquisition & Processing

- Low-cost, bespoke acquisition rig
- Automated processing enabled by
 - highly specialised scanner setup
 - tightly controlled workflow
 - allowed for custom algorithm design
- Workflow developed with conservators
- ⇒ high usability





Digital Restoration



Example: The Great Parchment Book

- ► 1639 survey of estates of Irish county of Derry
- Important source on the Protestant colonisation
- Damaged by a fire in 1786
- Has been unavailable to researchers for 200 years



Nicola Avery, Alberto Campagnolo, Caroline De Stefani, Kazim Pal, Matthew Payne, Philippa Smith, Rachael Smither, Ann Marie Stewart, Emma Stewart, Patricia Stewart, Melissa Terras, Laurence Ward, Tim Weyrich, Elizabeth Yamada with London Metropolitan Archives

Requirement Analysis



Key Requirement

Transcription of content

Lesser Requirement

Nice flattened display version

NOT Required

- Recovery of realistic colour / surface reflectance / sheen
- Re-staging of reading experience (virtual reality)
- Spectral ink analysis

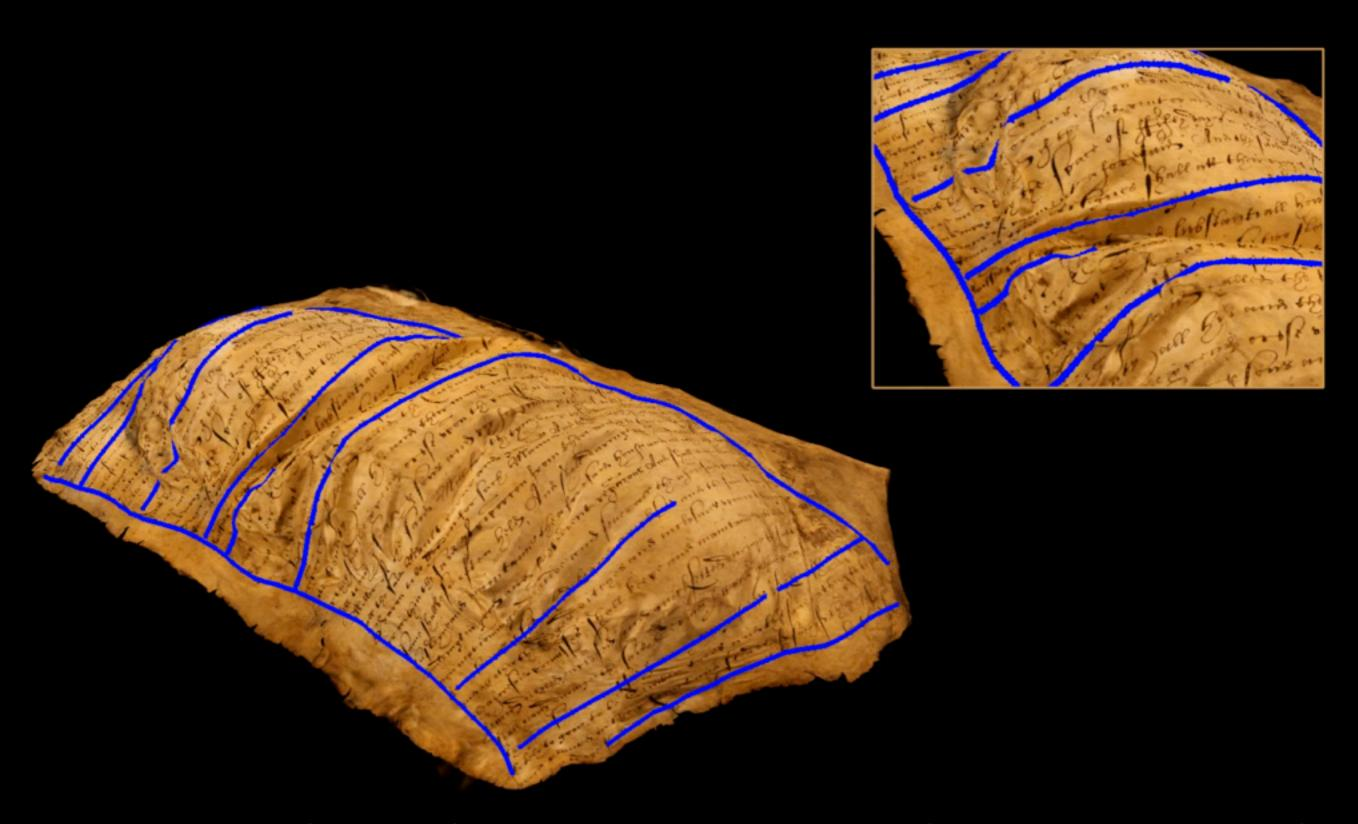
```
...
```

Imaging



Global Flattening






Kazim Pal, Christian Schüller, Daniele Panozzo, Olga Sorkine-Hornung, Tim Weyrich

Digital Conservation



Example: Multi-Spectral Imaging of Parchment Damage

- Before/after studies for various modes of damage
 - fire damage
 - wine and blood stains
 - humidification
 - mechanical abuse
 - **...**
- Ongoing analysis; ultimate goal: inversion of damage

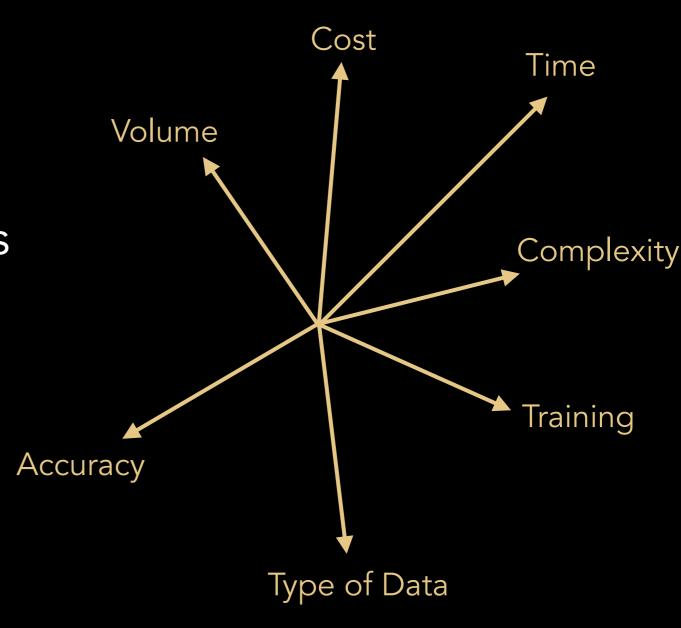


Alejandro Giacometti, Alberto Campagnolo, Lindsay MacDonald, Simon Mahony, Melissa Terras, Stuart Robson, Tim Weyrich, Adam Gibson

Conclusion

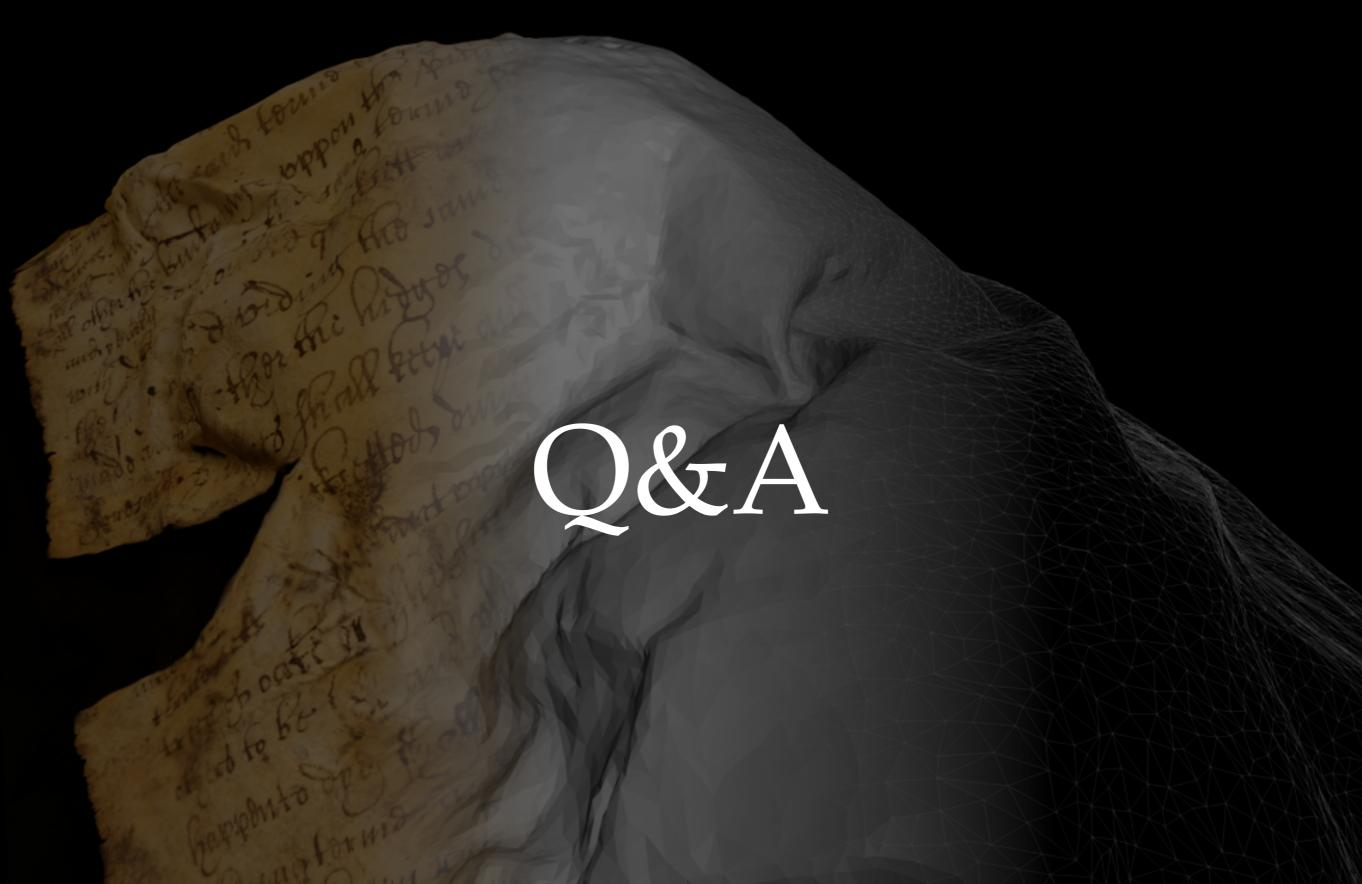


- Design space for digitisation efforts is complex
- Best practice is highly object-dependent...
- ... but also subject to scholars' research questions
- Ongoing work toward general guidance and modular solutions
- Open access of designs will be key



Heritage Imaging at UCL





Contacts



Alejandro Giacometti^{1,2}, alejandro.giacometti@kcl.ac.uk Adam Gibson¹, agibson@medphys.ucl.ac.uk Mona Hess³, m.hess@ucl.ac.uk, @Mona3Dimaging John Hindmarch³, johnhindmarch@gmail.com Lindsay Macdonald³, ucfslwm@ucl.ac.uk Kazim Pal⁴, kazim.pal@gmail.com Stuart Robson³, s.robson@ucl.ac.uk Melissa Terras^{5,6}, m.terras@ucl.ac.uk, @melissaterras Tim Weyrich^{4,6}, t.weyrich@cs.ucl.ac.uk, http://tim.weyri.ch/

¹ UCL, Dept of Medical Physics and Bioengineering

² King's College London

³ UCL Dept of Civil, Environm. & Geomatic Engineering

⁴ UCL Dept of Computer Science

⁵ UCL Dept of Information Sciences

⁶ UCL Centre for Digital Humanities